The California Specifications

California

The California Beach

A modern Day camper

Sleeping under the stars.

Being awakened by the soothing rushing of the sea in the morning, discovering hidden wonders and yet still feeling at home, the California is pure freedom. With its comfortable interior and well thought-out details, it transforms every trip into an unforgettable adventure. Savour your independence and travel wherever you want to. With everything you need at your fingertips.

California

Highlights

- Compact all-rounder for everyday and leisure use
- Five or Seven seat option
- Comfortable sleeping for four
- Easy operating Camper control unit
- Elevating roof
- Available in front-wheel drive or 4MOTION all-wheel drive





Camping equipment

- Manual elevating roof with two side windows and panorama front opening window
- Fully sprung loft bed (1,200mm x 2,000mm) with comfortable mattress
- Bed extension for rear bench seat with comfort sleeping mattress
- Camping table and two folding chairs
- Camper control unit with touch screen
- Pull-out awning with housing and rail in black or silver
- Magnetic rechargeable torch

Driver Assistance Systems

- Front Assist with City Emergency Brake (CEB)*
- Crosswind Assist*
- Side Assist (Blindspot monitoring) with Rear Traffic Alert*
- Driver Fatigue Detection*
- Hill-Start Assist
- Multi-Collision Brake (MCB)
- Electronic Stabilisation Programme (ESP)
- Traction Control System (TCS)
- Anti-lock braking system and brake assist
- Driver and front passenger front and side/head airbags
- Front and Rear Parking Sensors*
- Rear View Camera*



Interior

- Five (5) or Seven (7) seater¹
- 3-seater bench with reclining seat mechanism and storage compartment, movable, in 3rd row
- 180° swivel seats with armrests and lumbar supports for driver and front passengers seats
- Leather-wrapped steering wheel, height and longitudinal adjustment
- Rear seat rail system, allowing longitudinal adjustment
- Carpet floor for front cabin in Titanium Black
- Plastic floor for passenger compartment in Titanium Black
- · Cloth seat covering in "Quadratic"
- LED interior lighting with two reading lights in the roof console

Exterior

- H7 twin halogen headlights
- Radiator grille with double chrome trim strip
- Daytime running lights (DRL)
- Power latching sliding doors, left and right
- Power latching rear tailgate with window and wiper/ washer
- 17-inch Alloy wheels 'Aracaju'
- Full sized steel spare wheel
- Body colour bumpers, exterior door mirror housings
 and door handles
- Privacy glass in the passenger compartment



Function

- Electromechanical power steering
- 8" audio and satellite
- Two USB-C ports and wireless App-Connect~
- Adaptive Cruise Control (ACC)*
- Electronic immobiliser
- · Central locking with remote control
- Power windows and heated electric folding exterior mirrors
- Climatronic air conditioning system
- Programable auxiliary air parking heater
- Automatic headlights with rain sensing wipers and dimmable rear view mirror
- Second battery
- Electric interior child lock
- Tyre pressure monitoring system

- * Safety technologies are designed to assist the driver, but should not be used as a substitute for safe driving practices.
- App-Connect is compatible for selected apps with the latest smartphone versions of iOS and Android, active data service, optional connection cable (sold separately).
 Seven (7) seats only available on TDI340 DSG front-wheel drive variant.

Maximum comfort. Total freedom

The spacious cabin offers excellent acoustic and thermal insulation while providing plenty of room to spread yourself out. Accommodates sleeping for up to four people including the loft space which is fitted with sprung bed base and a panorama window with clear view to the horizon. The central camper control panel enables you to dim the LED ambient lighting, manage the heating system and operate the optional electro-hydraulic elevating roof.



Block out blinds for privacy and quality sleep. The front windscreen can be blacked out by two roller blinds and the side windows by magnetic curtains. The integrated roller blinds can be pulled down in guide rails and ensure the windows are screened in all sides. Their reflective aluminium coating on the outside provides additional protection against the heat.



Comfort at your fingertips.

The camper control panel provides you with a digital central unit that you can use to conveniently control many different functions such as setting auxiliary parking heater to continuously operate though out the night.



Elevating Roof.

The manual elevating roof can be easily unlocked through the interior opening and then pushed up. Alternatively the optional electro-hydraulic elevating roof can be opened and closed via a push of a button using the camper control panel.



After a long day exploring, there's nothing better than returning to your California to kick back and relax. With an impressive range of standard equipment, including the latest touch-screen radio and navigation systems and integrated wireless App-Connect.[~]

Image shows optional Discover Pro and Digital Cockpit.

Pure driving pleasure. On any terrain

The engine and gearbox combinations ensure optimum performance and driving pleasure. 4MOTION all-wheel drive provides exceptional traction on virtually any surface, while the dual clutch gearbox (DSG) significantly enhances driving comfort with its smooth gear changes.

2.0L TDI340 (110kW, 340Nm (DSG) FWD) Average fuel consumption from 6.6L/100km**

2.0L TDI450 (146kW, 450Nm) (DSG) 4MOTION Average fuel consumption from 7.8L/100km**

California

**Fuel consumption figures according to ADR 81/02 derived from laboratory testing. Factors including but not limited to driving style, road and traffic conditions, environmental influences, vehicle condition and accessories fitted, will in practice in the real world lead to figures which generally differ from those advertised. Advertised figures are meant for comparison amongst vehicles only.





The new generation 4MOTION all-wheel drive.

4MOTION all-wheel drive provides impressive traction, optimum handling and greater steering control, helping you master difficult conditions. The power transmission adjusts automatically to the driving situation via an electronically controlled clutch on the rear axle.



Dual clutch gearbox DSG.

The standard 7-speed dual clutch gearbox (DSG) delivers fully automatic, almost imperceptible gear changing with no interruption in power flow, significantly enhancing driving comfort and efficiency.

Mechanical differential lock.

The mechanical differential lock is available as an option for the rear axle, providing additional support to the 4MOTION all-wheel drive making it easier to pull away in difficult off-road conditions and making the California one of the most effective all-terrain vehicles in its class.

Hill Descent Assist.

This optional system allows you to descend slopes in a safe, controlled way by regulating the engine speed and applying the brakes as necessary.



Volkswagen **Accessories**

Volkswagen Genuine Accessories ensures your Volkswagen remains 100% Volkswagen. The extensive range of California Beach.

Accessories provides you with the opportunity to adapt your vehicle even more precisely to your individual needs. From transport, exterior and interior solutions to alloy wheels that perfectly complement your Volkswagen.



OT Travel & Comfort system - Tablet holder. The Volkswagen innovative Travel & Comfort system has a basic module that is simply fixed between the front seat headrest mountings and can be used with various attachments which brings comfort and convenience to any journey.

Please contact your local Volkswagen Dealer for compatible tablet devices.





D2 Bicycle tailgate carrier. With the ability to carry up to four adult sized bikes (max payload of 60kg), this genuine bicycle carrier is the perfect accessory for when travelling with friends or family. Designed to work around you, the carrier does not prohibit the opening of the tailgate, and allows the vehicle to be used as normal when the bikes are removed from the rack.

Tow bar kit. The Volkswagen California Beach towbar is designed for perfect integration with your vehicle chassis and tested to meet the stringent Australian and Volkswagen engineering standards. The genuine electrical installation kit provides the electrical supply, and ensures that the trailer can be operated safely. Full integration into the vehicle's CAN-bus network is provided for all components, including support for the vehicle-trailer stabilisation system.







O4 Slimline weathershields. Enjoy the circulating fresh air, even when it's raining or snowing, or avoid the unpleasant build-up of heat on hot days by opening the windows slightly. Front only.

DS Roof bars. The genuine roof bars provide the base for all roof attachments with an aerodynamic design to suit the California Beach.

Rubber floor mat set. The Volkswagen rubber mats protect your vehicle interior from dirt and moisture. They are designed to fit perfectly, are easy to clean and have a non-slip underside. For the front only.

Please note that the above accessories may have an effect on fuel efficiency. Items such as sports equipment are for illustration purposes only and are not available for purchase from Volkswagen Australia or its dealers. Overseas models are shown for illustrative purposes only. For a full range of genuine accessories please refer to the model specific accessories tab at www.volkswagen.com.au

Solid paint finishes





Candy White



Ascot Grey





Starlight Blue



Mojave Beige



Copper Bronze



Indium Grey



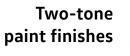
Fortana Red



Bay Leaf Green









Candy White / Copper Bronze



Candy White / Bay Leaf Green



Candy White / Ascot Grey



17" alloy wheel -ARACAJU

7 J x 17. In silver. With 235/55 R 17 tyres

Seat upholstery



Quadratic Cloth seat upholstery in Titanium Black



Art Velour Two-colour microfleece seat upholstery in Palladium/Titanium Black

Please note: Metallic and Two-tone paint are optional at extra costs. The print process does not allow for exact reproduction of the exterior or the upholstery colours. Please contact your Volkswagen Dealer for further information on colours and upholstery combinations.

Features and Specifications

Safety and Security	Beach TDI340 front-wheel drive	Beach TDI340/TDI450 4MOTION all-wheel drive
Airbags		
Front airbag for driver and front passenger	•	•
Side/head airbags for driver and front passenger	•	•
Seat belts		
3-point seat belts with height adjustment and belt tensioners for driver and front passenger	•	•
3-point seat belts for all rear seats	•	•
Seat belt warning light and buzzer for driver's seat	•	•
Child Restraints		
Child seat top tether and ISOFIX anchorage points (for 2nd row Captain's chairs)	•	_
Child seat top tether and ISOFIX anchorage points (for 3-seater bench seat)	•	•
Brakes and Traction Control		
Multi-Collision Brake (MCB)	•	•
Electronic Stabilisation Programme (ESP)	•	•
Anti-lock Braking System (ABS)	•	•
Brake Assist System (BA)	•	•
Traction Control System (TCS)	•	•
Electronic Differential Lock (EDL)	•	•
Hill Hold Control	•	•
Mechanical rear differential lock		Р
Hill Descent Control		Р
Driver Assistance Technology*		
Driver Alert (Fatigue Detection System)	•	•
Front and rear park distance control with rear view camera system	•	•
Lane Change Assist "Side Assist" (Blindspot monitoring)	•	•
Forward Collision Warning "Front Assist" with City Emergency Braking (City EB)	•	•
Park Assist with side protection	Р	P
Lighting		
Twin halogen headlights (H7)	•	•
Daytime running lights (DRL)	•	•
LED headlamps with separate LED daytime running lights and LED tail lights	Р	Р
Automatic headlight activation with separate daytime running lights, "Leaving Home" and manual "Coming Home" function	•	•

*Safety technologies are designed to assist the driver, but should not be used as a substitute for safe driving practices.

Safety and Security (continued)	Beach TDI340 front-wheel drive	Beach TDI340/TDI450 4MOTION all-wheel drive
Lighting		
Headlight range adjustment (manual)		Р
Headlight range adjustment (automatic)	P	Р
High stop light		•
Rear fog light	•	
Locking		
Engine immobiliser (electronic)	•	•
Central locking system with radio remote control and interior release mechanism	•	•
Two (2) remote control folding keys	•	•
Electric interior child lock	•	•
Head Restraints		
Front safety head restraints, height adjustable	•	•
Rear head restraints, height adjustable for all seating positions	•	•
Exterior Equipment / Styling		
Roof		
Roof Manual operated elevating roof with two side windows and front opening window in Basalt Grey	•	•
Roof Manual operated elevating roof with two side windows and front opening window in Basalt Grey Electro-hydraulic elevating roof with two side windows and front opening window in Basalt Grey	• 0	 O
Roof Manual operated elevating roof with two side windows and front opening window in Basalt Grey Electro-hydraulic elevating roof with two side windows and front opening window in Basalt Grey Mounting rails on the roof (preparation for movable roof racks)	0 •	0 •
Roof Manual operated elevating roof with two side windows and front opening window in Basalt Grey Electro-hydraulic elevating roof with two side windows and front opening window in Basalt Grey Mounting rails on the roof (preparation for movable roof racks)	0	
Roof Manual operated elevating roof with two side windows and front opening window in Basalt Grey Electro-hydraulic elevating roof with two side windows and front opening window in Basalt Grey Mounting rails on the roof (preparation for movable roof racks) LED lighting in the elevating roof, dimmable	0 •	•
Roof Manual operated elevating roof with two side windows and front opening window in Basalt Grey Electro-hydraulic elevating roof with two side windows and front opening window in Basalt Grey Mounting rails on the roof (preparation for movable roof racks) LED lighting in the elevating roof, dimmable Doors Sliding door left and right with power latching		0 • •
Roof Manual operated elevating roof with two side windows and front opening window in Basalt Grey Electro-hydraulic elevating roof with two side windows and front opening window in Basalt Grey Mounting rails on the roof (preparation for movable roof racks) LED lighting in the elevating roof, dimmable Doors Sliding door left and right with power latching Electric sliding door left and right including roll-back function and interior sound warning		0 • •
Roof Manual operated elevating roof with two side windows and front opening window in Basalt Grey Electro-hydraulic elevating roof with two side windows and front opening window in Basalt Grey Mounting rails on the roof (preparation for movable roof racks) LED lighting in the elevating roof, dimmable Doors Sliding door left and right with power latching		0 • •
Roof Manual operated elevating roof with two side windows and front opening window in Basalt Grey Electro-hydraulic elevating roof with two side windows and front opening window in Basalt Grey Mounting rails on the roof (preparation for movable roof racks) LED lighting in the elevating roof, dimmable Doors Sliding door left and right with power latching Electric sliding door left and right including roll-back function and interior sound warning		0 • •
Roof Manual operated elevating roof with two side windows and front opening window in Basalt Grey Electro-hydraulic elevating roof with two side windows and front opening window in Basalt Grey Mounting rails on the roof (preparation for movable roof racks) LED lighting in the elevating roof, dimmable Doors Sliding door left and right with power latching Electric sliding door left and right including roll-back function and interior sound warning Power latching tailgate with window and wiper/washer		0 • •
Roof Manual operated elevating roof with two side windows and front opening window in Basalt Grey Electro-hydraulic elevating roof with two side windows and front opening window in Basalt Grey Mounting rails on the roof (preparation for movable roof racks) LED lighting in the elevating roof, dimmable Doors Sliding door left and right with power latching Electric sliding door left and right including roll-back function and interior sound warning Power latching tailgate with window and wiper/washer Windows		
Roof Manual operated elevating roof with two side windows and front opening window in Basalt Grey Electro-hydraulic elevating roof with two side windows and front opening window in Basalt Grey Mounting rails on the roof (preparation for movable roof racks) LED lighting in the elevating roof, dimmable Doors Sliding door left and right with power latching Electric sliding door left and right including roll-back function and interior sound warning Power latching tailgate with window and wiper/washer Windows Heat-insulating windshield made of laminated glass Heat-insulating glass (green) Rear privacy glass		
Roof Manual operated elevating roof with two side windows and front opening window in Basalt Grey Electro-hydraulic elevating roof with two side windows and front opening window in Basalt Grey Mounting rails on the roof (preparation for movable roof racks) LED lighting in the elevating roof, dimmable Doors Sliding door left and right with power latching Electric sliding door left and right including roll-back function and interior sound warning Power latching tailgate with window and wiper/washer Windows Heat-insulating windshield made of laminated glass Heat-insulating glass (green) Rear privacy glass Side windows (opening) in sliding doors		
Roof Manual operated elevating roof with two side windows and front opening window in Basalt Grey Electro-hydraulic elevating roof with two side windows and front opening window in Basalt Grey Mounting rails on the roof (preparation for movable roof racks) LED lighting in the elevating roof, dimmable Doors Sliding door left and right with power latching Electric sliding door left and right including roll-back function and interior sound warning Power latching tailgate with window and wiper/washer Windows Heat-insulating windshield made of laminated glass Heat-insulating glass (green) Rear privacy glass Side windows (opening) in sliding doors		
Roof Manual operated elevating roof with two side windows and front opening window in Basalt Grey Electro-hydraulic elevating roof with two side windows and front opening window in Basalt Grey Mounting rails on the roof (preparation for movable roof racks) LED lighting in the elevating roof, dimmable Doors Sliding door left and right with power latching Electric sliding door left and right including roll-back function and interior sound warning Power latching tailgate with window and wiper/washer Windows Heat-insulating windshield made of laminated glass Heat-insulating windshield made of laminated glass Heat-insulating lass (green) Rear privacy glass Side windows (opening) in sliding doors Side windows (fixed) in rear of passenger compartment Windoscreen wiper intermittent control and rain sensor		
Roof Manual operated elevating roof with two side windows and front opening window in Basalt Grey Electro-hydraulic elevating roof with two side windows and front opening window in Basalt Grey Mounting rails on the roof (preparation for movable roof racks) LED lighting in the elevating roof, dimmable Doors Sliding door left and right with power latching Electric sliding door left and right including roll-back function and interior sound warning Power latching tailgate with window and wiper/washer Windows Heat-insulating windshield made of laminated glass Heat-insulating glass (green) Rear privacy glass		

Exterior Equipment / Styling (continued)	Beach TDI340 front-wheel drive	Beach TDI340/TDI450 4MOTION all-wheel drive
Body Enhancements Body coloured bumpers	•	•
Body coloured door handles and sliding door covers	•	
Body coloured exterior mirror housings		•
Radiator grille with two chrome strips		•
Loading sill protection for the rear bumper		•
Front and rear mud guards		•
Trailer hitch preparation	•	•
Wheels and Tyres		
4 x 17" alloy wheels - ARACAJU 215/60 R17 C 109/107T tyres	•	•
Steel spare wheel - full size, OE tyre	•	•
Tool kit with vehicle jack	•	•
Tyre pressure monitoring system	•	•
Comfort and Convenience	Beach TDI340 front-wheel drive	Beach TDI340/TDI450 4MOTION all-wheel drive
Air conditioning and sun protection Climatronic air conditioning system, with dual front temperature control and rear controls	•	
Heated windscreen	•	•
Front side windocrean Front side windows in heat-insulating glass, rear side windows and rear window in privacy glass		•
Shades in the front cabin and living area		•
Awning rails, left and right with right mounted awning	•	•
Heating		
Programmable auxiliary air parking heater	•	•
Heated windscreen	•	•
Rear window heating	•	•
Cruise Control		
Adaptive Cruise Control (ACC)*	• •	•
Cruise control incl. speed limiter	•	•
Luggage Area		
		_
Lashing rings for load restraint	•	•

*Safety technologies are designed to assist the driver, but should not be used as a substitute for safe driving practices.

Comfort and Convenience (continued)	Beach TDI340 front-wheel drive	Beach TDI340/TDI450 4MOTION all-wheel drive
In-Car Entertainment and Technology		an wheel arive
Discover Media audio and satellite navigation system 8-inch colour touch screen display with proximity sensor, 4x 20 watt output and six loudspeakers for hybrid navigation, a selection of map options, 32 GB of media storage, two external USB ports, Bluetooth interface and hybrid voice control. Includes display for park distance control and rear view camera and supports wireless App-Connect~ for Apple CarPlay [®] , Android Auto [™] and MirrorLink [®]	•	•
Voice Control	•	•
Bluetooth [®] phone connectivity with contacts display and Bluetooth [®] audio streaming, operation via touch screen audio unit or Multi-Function Display	•	•
Audio, telephone, cruise control and Multi-Function Display controls mounted on steering wheel	•	•
12 volt socket in storage box beside gear leaver, passenger compartment and luggage area	•	•
Instrumentation		
Speedometer & tachometer, electronic odometer and trip meter, service interval display, fuel and coolant gauges, low fuel warning light, adjustable illumination	•	•
Multi-Function Display (MFD Plus) - trip time, trip length, average and current speed, average and current fuel consumption, display until empty and ambient temperature, digital clock, vehicle status, audio, telephone and navigation (if fitted) menus	•	•
Digital Cockpit 10.25 inch high-resolution colour display operated via the touch display of the infotainment system and via the leather-covered multifunction steering wheel can be used to scroll through the playlists, view navigation maps or set the safety distance of the Adaptive Cruise Control (ACC)	P	Р
Interior Lighting		
LED interior lighting with two reading lights in front roof console	•	•
Convenience LED lighting in rear	•	•
Step lighting at doors in cab and sliding doors in passenger compartment	•	•
Mirrors		
Exterior mirrors (left and right convex)	•	•
Exterior mirrors, power adjustable, power folding and heated	•	•
Auto dimming breakaway interior rear view mirror	•	•
Steering		
Electromechanical power steering	•	•
3 spoke leather steering wheel	•	•
Audio, telephone, cruise control and Multi-Function Display controls mounted on steering wheel	•	•
Steering wheel height and tilt adjustment	•	•

- App-Connect is compatible for selected apps with the latest smartphone versions of iOS and Android, active data service, optional connection cable (sold separately).

Comfort and Convenience (continued)	Beach TDI340 front-wheel drive	Beach TDI340/TDI450 4MOTION all-wheel drive	
Seating and Interior			
180° swivel seats with armrests and lumbar supports for driver's and front passenger's seat	•	•	
Front seat heaters, left and right, separately controllable	P	Р	
Rear seat rail system, allowing longitudinal adjustment	•	•	
Two individual Captain's seats with swivel function and integrated Child booster seats in 2nd row (removable)	•		
3-seater bench with reclining seat mechanism and storage compartment, movable, in 3rd row	•	•	
Cloth seat covering in "Quadratic"	•	•	
Art Velour Microfleece seat covering with leather seat bolsters#	P	Р	
Overhead grab handles for driver and front passenger	•	•	
A-pillar grab handles for driver and front passenger	•	•	
B-pillar grab handles for rear seat passengers	•	•	
Dash panel with decorative trims in Bright Brushed Grey	•	•	
Carpet floor for front cabin in Titanium Black	•	•	
Plastic floor for passenger compartment in Titanium Black	•	•	
Storage			
Front door pockets	•	•	
Glove compartment with lockable lid	•	•	
Dash-mounted cup holder (2) with additional storage	•	•	
Battery / Terminal Block			
Electrical interface (terminal block under driver's seat)	•	•	
Second battery (75 Ah, AGM) with cut-off relay and battery monitoring	•	•	
Camping Equipment			
Bed extension for rear bench seat with comfort sleeping mattress	•	•	
Camping table (in sliding door) with two folding chairs (in tailgate)	•	•	
<u>Camper Control System</u> Touch screen operated with displays for battery charge level, battery capacity, external temperature, alarm clock, parking heater and interior lights	•	•	
Programmable auxiliary air parking heater	•	•	
Loft bed (2,000 x 1,200mm) with comfortable sprung base and mattress	•	•	
Pull-out awning with housing and rail in black	•	•	
Pull-out awning with housing and rail in silver	0	0	
Magnetic rechargeable torch	•	•	

Optional Packages	Beach TDI340 front-wheel drive	Beach TDI340/TDI450 4MOTION all-wheel drive
Roof		
Electro-hydraulic elevating roof with two side windows and front opening window in Basalt Grey	0	0
Offroad Package		
Mechanical Rear Differential Lock		0
Hill Descent Control		0
Appearance Package		
Art Velour Microfleece seat covering with leather seat bolsters# Seat heating for driver and passenger		
LED headlamps with separate LED daytime running lights and LED tail lights Headlight range adjustment (automatic) High-beam light assist	0	0
Digital Cockpit 10.25 inch high-resolution colour display operated via the touch display of the infotainment system and via the leather-covered multifunction steering wheel can be used to scroll through the playlists, view navigation maps or set the safety distance of the Adaptive Cruise Control (ACC) (Standard on Beach Limited Edition)		
Driver Assistance Package		
Adaptive Chassis Control - Driver profile selection (normal/comfort/eco/sporty)	0	0
Park Assist with side protection		
Electric Door Upgrade		
Electric sliding door left and right including roll-back function and interior sound warning	0	0

Technical Specification

Engine				
Туре		BlueMotion Technology ection diesel with engine Start/Stop system^	2.0 litre TDI450 BlueMotion Technology 4 cylinder inline turbocharged direct injection diesel with engine Start/Stop system [^]	
Max power, kW @ rpm	110 @	3,250-3,750	146 @ 4,000	
Max torque, Nm @ rpm	340 @	1,500-3,000	450 @ 1,400-2,400	
Cubic capacity, litres/cc		1,968	1,968	
Bore/stroke, mm	81.	.0 x 95.5	81.0 x 95.5	
Compression ratio	1	5.5 : 1	15.5:1	
Fuel type (recommended)	Diesel DIN EN 590		Diesel DIN EN 590	
Transmission	7 Speed Direct Shift Gearbox (DSG) includes c	with sport mode and Tiptronic function coasting feature	7 Speed Direct Shift Gearbox (DSG) with sport mode and Tiptronic function) includes coasting feature	
Driven wheels	front-wheel drive	4MOTION all-wheel drive	4MOTION all-wheel drive	
Fuel consumption**				
Combined, L/100km	6.6	7.5	7.8	
Urban, L/100km Extra Urban, L/100km	7.2 6.3	8.7 6.9	9.3 7.0	
Fuel tank capacity, L	80	80	80	
AdBlue [®] capacity, L	13	13	13	

Running Gear		Brake systems	Anti-lock Braking System (ABS) with Electronic Brake-pressure Distribution (EBD), Brake Assist and Electronic Stabilisation Program (ESP). Brake energy recuperation	
Suspension		Brakes	Power assisted Hydraulic	
Front Axle	Independent McPherson struts, sub-frame with coil springs and gas filled dampers	Front	Ventilated disc 340mm	
Rear Axle	Semi-trailing independent rear axle with coli springs and anti-roll bar	Rear	Ventilated disc 294mm	
Steering	Electromechanical power steering			

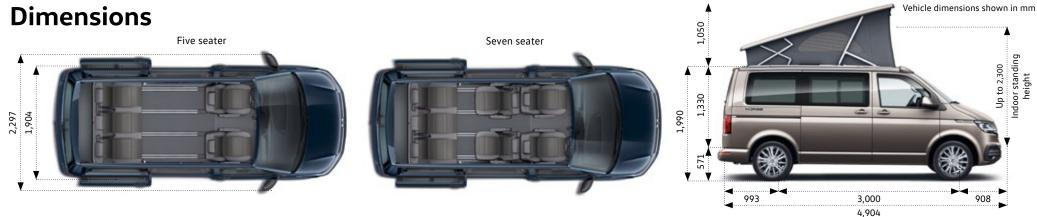
^ The Start/Stop system is designed to reduce fuel consumption and CO2 emissions. It achieves this by automatically switching off the engine while the vehicle is stationary and then starting it again automatically when the driver off. There are ** Fuel consumption figures according to ADR 81/02 derived from laboratory testing. Factors including but not limited to driving style, road and traffic conditions, environmental influences, vehicle condition and accessories fitted, will in practice in the real

world lead to figures which generally differ from those advertised. Advertised figures are meant for comparison amongst vehicles only.

Weights and Capacity

Weights	Beach TDI340 front-wheel drive	Beach TDI340 4MOTION all-wheel drive	Beach TDI450 4MOTION all-wheel drive
Gross Vehicle Weight (GVM), kg	3,080	3,080	3,080
Unladen Mass ¹ , kg	2,431	2,457	2,472
Payload maximum ²	649	623	608
Towing Capacity (kg)≠			
Braked	2,500	2,500	2,500
Unbraked	750	750	750
Towbar Load Limit (kg)	100	100	100
Roof Load Maximum - Closed (kg)	50	50	50
Roof Bed Load Maximum (kg)	150	150	150

Exterior		Interior	
Wheelbase (mm)	3,000	Seating capacity - TDI340 front-wheel drive	7 (2 + 2 + 3)
Vehicle Length (mm)	4,904	Seating capacity - TDI340/TDI450 4MOTION all-wheel drive	5 (2 + 3)
Vehicle Width (mm) excluding mirrors	1,904	Passenger/luggage compartment area (m ²)	4.3
Vehicle Width (mm) including mirrors	2,297	Load Compartment Length (mm) - without rear seats	2,532
Vehicle Height (mm)	1,990	Load Compartment Width (mm) - maximum	1,627
Front Overhang (mm)	908	Load Compartment Width (mm) - at wheel arches	1,220
Rear Overhang (mm)	993	Load Compartment Height (mm)	1,320
Ground Clearance (mm)	193	Sliding Door Width (mm)	1,011
Slope Angle - Front (degrees)	21.8	Sliding Door Height (mm)	1,247
Slope Angle - Rear (degrees)	16.7	Tailgate Width (mm)	1,438
Ramp Angle (degrees)	14.3	Tailgate Height (mm)	1,262
Brakes and Traction Control	11.9	Load Sill Height (mm)	571



1. The Unladen Mass (UM) includes 10L of fuel, vehicle fluids and no occupants. Figures quoted are for base model vehicles only.

2. Payload is defined as the Gross Vehicle Mass (GVM) minus the Kerb Mass. Payload is the maximum combined weight of occupants, cargo, added structures and tow ball down weight (when towing). GVM must not be exceeded.

Towing capacities are applicable to Volkswagen Genuine Accessory Tow Bar. Towing capacity figures are maximum figures and actual towing capacity depends on factors including the laden mass of the vehicle, driving conditions and fitment of any accessories. Volkswagen Group Australia does not endorse or will not be held liable for any claim, loss or damage arising from the use or fitment of electronic trailer brakes.





5 years Unlimited Kilometre Warranty



1 year Roadside Assist

Every new Volkswagen comes with a 1 year Roadside Assist membership[^].

That's 24 hour roadside assistance, emergency accommodation, car rental and towing as well as property and other assistance, all included for added peace of mind.



Volkswagen Care Plans[†] have you covered for your first 3 or 5 scheduled services, providing you savings off the total Assured Service Pricing RRP. It's convenient, hasslefree scheduled servicing easily available for purchase at your local Volkswagen Dealer.



Assured Service Pricing

Assured Service Pricing[#] gives you the transparency of knowing how much your service will cost up front.

Our Volkswagen Dealers have access to the latest diagnostic equipment and tools. Plus, they use Volkswagen Genuine Parts[®] to ensure your Volkswagen stays a Volkswagen.

You're in safe hands at your Volkswagen Dealer when it comes to servicing.

*Conditions and exclusions apply, see https://www.volkswagen.com.au/en/owners-service/warranty.html. Your rights under this warranty are provided in addition to, and in some cases overlap with, consumer guarantees under the Australian Consumer Law and do not limit or replace them.

†Volkswagen Care Plans are available at participating Volkswagen Dealers for all models and covers standard items as contained in each scheduled service interval only. These Care Plans can only be purchased prior to the first scheduled service and up to 22,500 km/15 months (whichever occurs first) for all models except Volkswagen Crafter models, which is 30,000 km/15 months (whichever occurs first). The time frame takes effect from when the vehicle is first reported in our system as 'sold'. Discount structure varies by model. For details of what is not included in a scheduled service, see https://www.volkswagen.com.au/en/owners-service/care-plans.html.

#Assured Service Pricing applies to the first 5 standard scheduled services of your vehicle which are scheduled to occur at every 15,000 km/12 month interval (whichever occurs first) or for Volkswagen Crafter models only, 20,000 km/12 month interval (whichever occurs first). On or before 31 December each year, Volkswagen will publish the maximum price for a specified Scheduled Service that will be applicable from, and remain fixed for, the following calendar year only. For details on the Eligible Model List, pricing, items not included and for full terms and conditions, please see https://www.volkswagen.com.au/app/locals/service-pricing-guide.

At Volkswagen, we pride ourselves on the highest quality standards that come with German engineering.

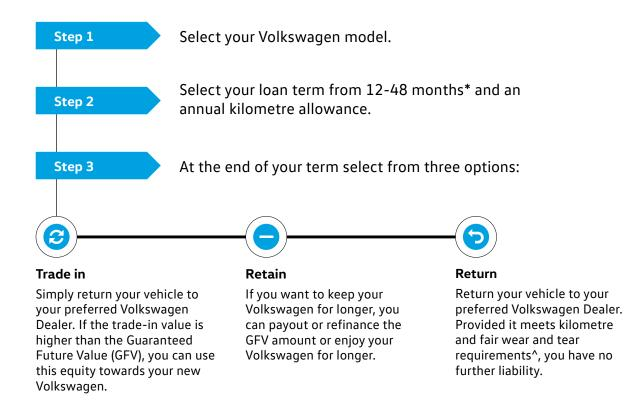
We back this commitment with a 5 year unlimited kilometre warranty on all new Volkswagen vehicles*.

[^]Volkswagen Roadside Assist is provided by AWP Australia Pty Ltd ABN 52 097 227 177 trading as Allianz Global Assistance, under an arrangement with Volkswagen Group Australia Pty Limited ABN 14 093 117 876. Conditions and exclusions apply, see https://www.volkswagen.com.au/en/owners-service/roadside-assist.html.

Volkswagen Choice

Naturally we understand that your Volkswagen represents a valuable investment, so we understand that you want to maintain it in premium condition. Volkswagen Choice[^] is a finance program tailored to the requirements of Volkswagen owners by providing assurance around your Volkswagen's future value[^], whilst offering simple monthly instalment financing options.

Whether you are selecting your new Volkswagen for business or personal use, you can choose the contract term that best suits your requirements. Enjoy the confidence that comes from having locked in a minimum value up front to be attributed to your vehicle at the end of your contract[^]. There are also no account keeping fees with a fixed interest rate.



*GFV terms offered subject to change.

[^]Volkswagen Guaranteed Future Value consists of an option to return your vehicle to Volkswagen Financial Services (VFS) ABN 20 097 071 460, Australian Credit Licence 389344, at the end of the term and requires VFS to purchase the vehicle at an agreed price determined by VFS, known as the Guaranteed Future Value (GFV). At the end of the term, you can elect to: (1) trade-in; (2) return; or (3) retain the vehicle by paying the GFV, which is a lump sum owed to VFS at the end of the term, you can elect to: (1) trade-in; (2) return; or (3) retain the vehicle is not in an acceptable condition. Available on new and demonstrator Volkswagen vehicles for selected models. Contact your Official Volkswagen Dealer to verify eligible vehicles for this program. Fleet, government, rental buyers, hire car and chauffeur companies excluded.

The California 6.1

Volkswagen Group Australia Pty Ltd 24 Muir Road Chullora NSW 2190 ABN 14 093 117 876

Printed in Australia August 2020 www.volkswagen.com.au

Publication: VWCCALIFSPMY21

Important information

Apple CarPlay[®] is a registered trade mark of Apple Inc. Android Auto[™] is a registered trade mark of Google Inc. MirrorLink[®] is a registered trade mark of Car Connectivity Consortium LLC. Bluetooth[®] is a registered trade mark of Bluetooth SIG Inc.

Volkswagen is distributed by Volkswagen Group Australia Pty Ltd (ABN 14 093 117 876) of 24 Muir Road Chullora, NSW 2190. Specifications are as planned at August 2020, for Model Year 2021 and are subject to change without notice or obligation. All information is this brochure are correct at the time of publication, however variations may occur from time to time and Volkswagen, in so far as it is permitted by law to do so, shall not be liable in any way as a result of any reliance by any person on anything contained in this brochure. Authorised Volkswagen Dealers will provide up-todate information on model application, design feature, prices, and availability on request.